

SERIES G250

PARTIALLY CASSETTED
RETRACTABLE AWNINGS
FOR DECKS & PATIOS













WHERE FASHION MEETS FUNCTION





Strong & Sleek



front bar closes tight to protect the fabric when retracted. The G250 is sure to solve your shading problems while providing unmatched performance and reliability.





Cool, comfortable shade is the goal and the sleek partially cassetted G250 retractable awning delivers. This beautiful, German engineered awning provides shade without any unsightly poles to obstruct your view. When you don't need your awning, simply retract it with the turn of the hand crank or press of a button if equipped with an optional motor. You're proud of your home and Series G250 is an awning that adds style and elegance with incredible functionality. The partially cassetted design makes the awning disappear against your home's exterior when closed, yet makes a stunning statement of modern design when open.



Neat & Discreet

Series G250 tucks away into its partially cassetted hood when not in use. Not only does it protect your fabric from the elements, it is practically unnoticeable!











Motor controls such as wind sensors and integration to building automation systems adds convenience to help make your awning worry free.

The Eolis WireFree™ RTS Wind/Motion Sensor is a battery powered wind sensor that provides automatic wind protection for retractable awnings.

A Perfect Fit



Features:


- » Powder coated White, Almond, Sand o Black/Brown frame
- » Welded acrylic seams for increased strength and performance
- » German engineering and design
- » Commercial grade frame
- » Partially cassetted with or without optional drop screen
- » Available with or without valance unless dropscreen equipped
- » Drop forge components for maximum strength
- » Custom widths up to 40' in 1" increments
- » Patented articulating shoulders
- » 5 projections: 6'-11", 8'-6", 10'-2", 11'-8", 13'-2", 14'-6"*
- » Somfy Sunea CMO motor standard

Warranty:

See <u>www.nuimagepro.com</u> for warranty details by model.

Powder Coated Frame Colors:

*Low-gloss finish



Welded Seams vs. Stitched Seams

Nulmage welded fabric seams look better and outperform stitched seams. They are virtually invisible, lay flatter, roll smoother, never let light through and will last for the life of the fabric.





Features & Options



The partially enclosed hood is drawn down the back to fully cover the roll of fabric. Perfect for roof mounts!



You may add a drop screen on awnings up to 13'-2" projection.



Made to last a lifetime, patented articulating shoulders provide adjustable pitch control.



The awning may be roof mounted when space requirements cannot be met.



^{*14&#}x27;-6" projection — maximum width 26' — drop screen not available.

IT'S ALL ABOUT COMFORT!

The Series G250 Retractable Awning by Nulmage Pro® is the elegant way to provide shade on demand, reducing cooling costs while protecting your family from harmful UV rays. Nulmage Awnings combine superior quality engineering and state of the art technology. All frame components have an electrostatic powder coated durable finish to prevent chipping and cracking. You can depend on Nulmage Awnings when only the best will do.







Nulmage Dealer: